# IR Presentation 2023 1H

2023 1H Result & Q3 2023 Guidance

August 2023 OE Solutions IR

## Disclaimer

This material has been prepared by OE Solutions, Co., Ltd for the purpose of providing information to investors and is prohibited from taking, copying or redistributing to others.

Please note that the access or receipt of this material will be regarded as consent for compliance with these restrictions and that violations of these restrictions may constitute violations of applicable securities transaction laws.

The "predictive information" contained in this material is information that has not gone through individual verification. This relates to future events, not past events, such as the Company's anticipated future business and financial performance, and includes words such as 'expected', 'predict', 'planned' and '(E).

As the "forecast information" above is influenced by future changes in the management environment and implies in essence uncertainty, the actual future performance may differ materially from what is stated or implied in the "forecast information" due to such uncertainties.

Also, please note that future prospects are prepared based on the current market conditions and the company's management direction, and can be changed according to changes in market environment and strategy changes, and can be changed without notice.


Please note that the Company and its executives will not be held liable for any damages caused by the use of this material (including any facts and other cases).

This is to inform you that you do not constitute a right to sell the shares and that no part of the document is the basis or basis for any related contracts and agreements or investment decisions.



# Table of Contents

- 1. Company overview
- 2. 2023 1H Result Review
- 3. OE Solutions Vision & Strategy
- 4. Q3 Guidance
- 5. Appendix



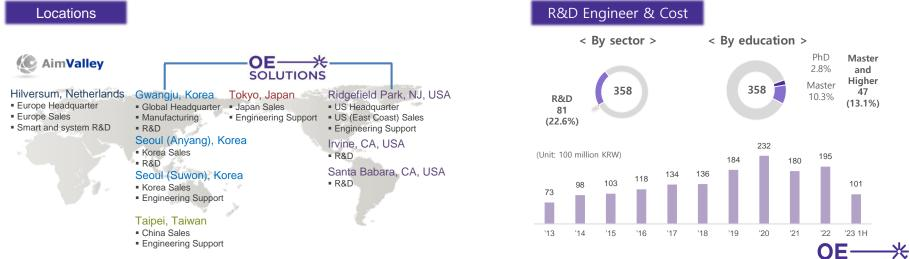
Company overview



#### Overview

Name	OE Solutions, Co., Ltd	Date of Established	Aug.7, 2003
Number of Employees	<b>358</b> (Korea: 333 / USA: 15 / Japan: 4/ Taiwan: 6)	Date of Listing	Feb.27, 2014(KOSDAQ code : 138080)
Product	Optical Transceiver & Laser Chip Homepage www.oesolutions.com		www.oesolutions.com
Locations	Head Quarter : Gwangju, South Korea / US : Ridgefield Park, NJ, USA / JAPAN : Tokyo Japan		

(As of June 30, 2023)



© OE Solutions Co., Ltd. All rights reserved. Confidential & Proprietary

**SOLUTIONS** 

#### Leading Supplier of High-Reliability Optical Components for Challenging Deployment Environments



- Key supplier to tier-1 MSO and Wireless OEMs
- Serving global customer in over 50 countries
- Leading supplier of BIDI and I-Temp Optics
- Leading supplier of Smart SFPs (co-developed with AimValley)
- Vertically integrated production
- In-house production in Gwangju, S. Korea factory
- R&D sites in Korea, USA and the Netherlands

In-house

Manufacturing

Transceiver

Module

Laser, Chip, Assembly and

Package



**Global Delivery** 

Firmware/

Software

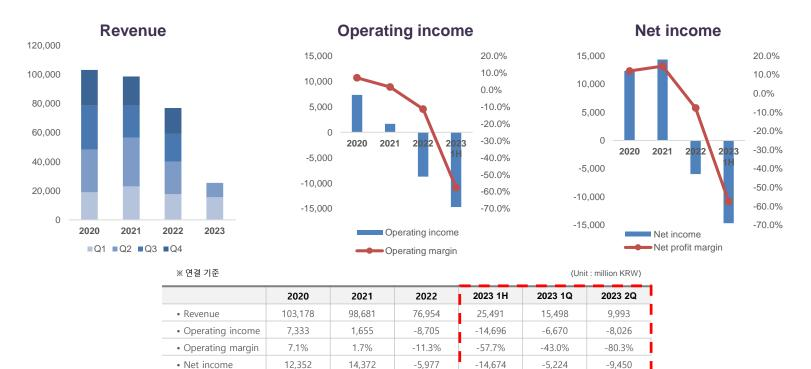
Manufacturing Process		Manufacturing Technology		
Chip		DML, EML, PIC (up to 50Gbps)	Epitaxy / Fabrication / Wafer Characterization	
Assembly		TO/ XMD (Cooled/ Uncooled)	Die Bonding, Wire Bonding, Seam Sealing, Burn-in, DC/AC Test	
Package	- Contraction of the second se	OSA (TOSA/ ROSA/ BOSA)	Laser welding, Epoxy bonding, DC/AC Test	1.8
Circuit / Module	C.	Transceiver (up to 400Gbps)	Auto Soldering / Auto Tuning / Test	
Firmware / Software	SMART	Sub-system (Network Migration & Self-Monitoring Technology)	Co-developed with AimValley, a networking technology expert in Netherlands	A second
Production		Own manufacturing, assembly & testing facility	Low cost, flexible production	



2023 1H Result review



#### 2023 1H Revenue 25.5B KRW, Operating income -14.7B KRW(-57.7%), Net income -14.7B KRW(-57.6%)



-7.8%

-57.6%

-33.7%

-94.6%

© OE Solutions Co., Ltd. All rights reserved. Confidential & Proprietary

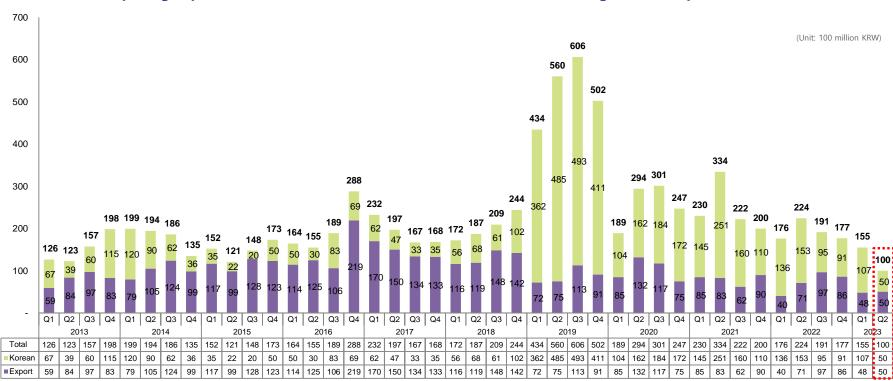
• Net profit margin

12.0%

14.6%



# Quarterly Revenue trends

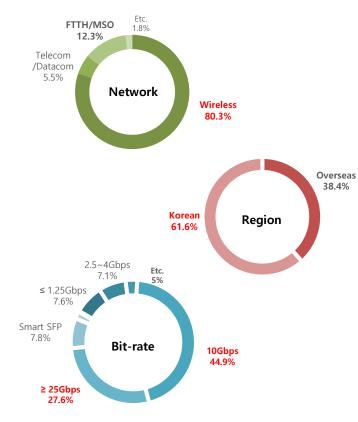


Anticipating a performance turnaround due to increased sales of High bit-rate products in 2024

※ Based on separate standard



## Sales details



	2022 1H	2023 1H	YoY (%)
Network			
• Wireless	318.1	204.8	-35.6%
<ul> <li>Telecom/Datacom</li> </ul>	17.2	14	-18.6%
• FTTH/MSO	42.4	31.4	-25.9%
• etc.	12.8	4.7	-63.3%
Region			
• Korean	288.7	156.9	-45.7%
• Overseas	111.8	98	-12.3%
Overseas ratio	27.9%	38.4%	
Bit-rate		•	
• ≤1.25Gbps	30.2	19.3	-36.1%
• 2.5~4Gbps	47.7	18.1	-62.1%
• 5~6Gbps	9.9	7.7	-22.2%
• 10Gbps	160.5	114.4	-28.7%
• ≥25Gbps	117.4	70.3	-40.1%
• Smart SFP	21.4	19.8	-7.5%
• Component / Chip	12.8	4.7	-63.3%
• etc.	0.6	0.6	-
Total	400.5	254.9	-36.4%

※ Based on separate standard

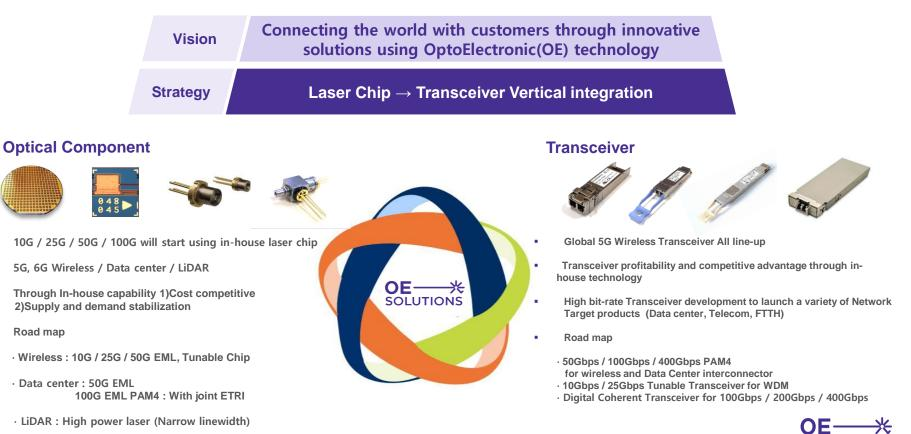


#### © OE Solutions Co., Ltd. All rights reserved. Confidential & Proprietary

(Unit: 100 million KRW)

**OE** Solutions Vision & Strategy





© OE Solutions Co., Ltd. All rights reserved. Confidential & Proprietary

7 September 2023 | 13

SOLUTIONS

# Market and Applications which **OE Solutions Transceiver** serves



### Wireless Fronthaul

# Fixed Broadband

- Support of all CPRI and Ethernet rates up to 25Gbps
- Standard, Extended and Industrial temperature ranges
- BIDI and WDM variants

- Broad range of types including WDM
- Temperature ranges
   beyond IT
- · High link budget variants

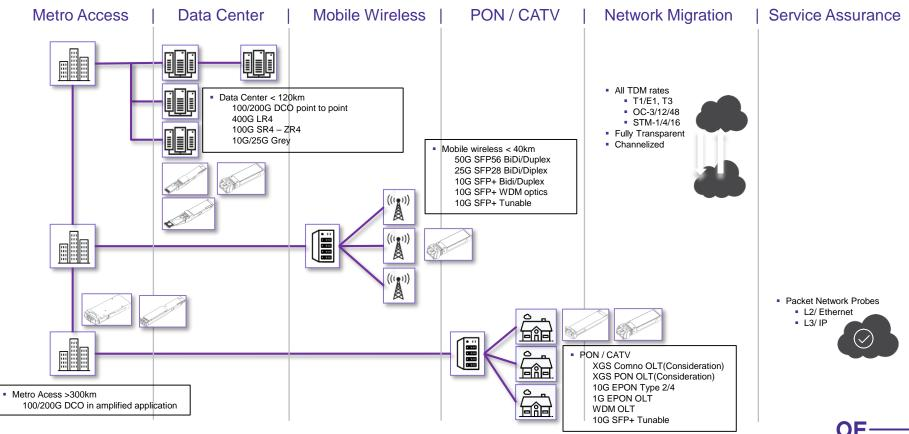
- Broad portfolio of TDM, CWDM and DWDM transceivers
- Non-standard wavelengths
- Standard, Extended and Industrial temperature ranges
   and beyond
- BIDI and BIDI-CWDM variants

## Transport & Interconnect Network Enhancements

- Network migration, TDMoP/CES pseudo wire
- Service assurance including Level 2 and 3 OAM
- Network timing SyncE over copper
- Smart management solutions



# **Optical Transceivers for Every Network**



© OE Solutions Co., Ltd. All rights reserved. Confidential & Proprietary

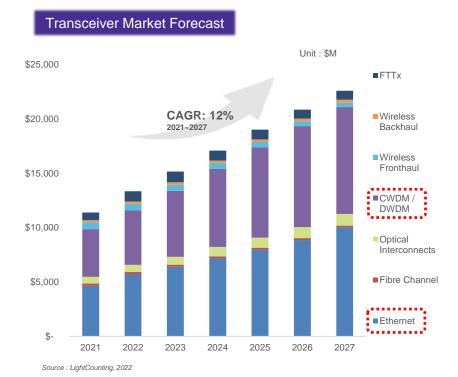


Strong in Wireless(5G, 6G) market, recently expanding the serving markets to Telecom and Data Center applications





#### Demand for Transceivers continues to increase to infrastructure investments that require data connectivity



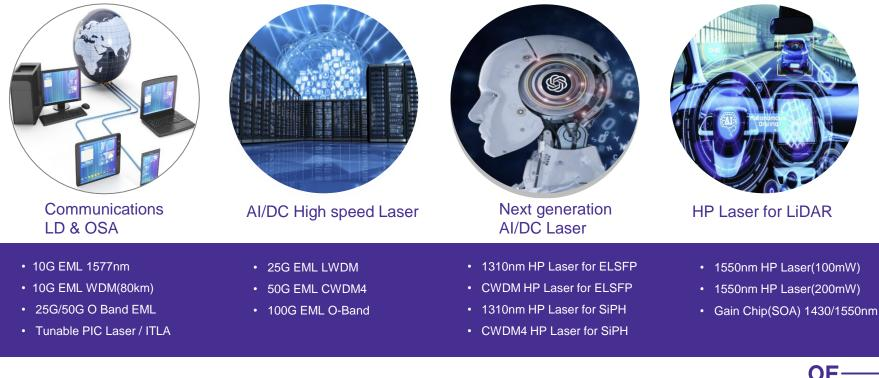
Datacom \$12.1B Telecom **CAGR 20%** 2025 \$4**B** 2019 \$17.7B \$7.7**B** \$5.6B CAGR 7% \$3.7B CAGR<sub>2019-2025</sub>: 15% 

Source : Yole Developpement, 2020



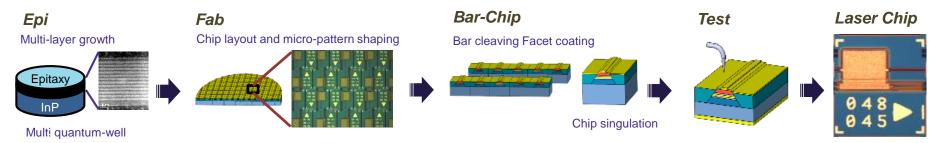
© OE Solutions Co., Ltd. All rights reserved. Confidential & Proprietary

Strong in telecom market, recently expanding the serving markets to LiDAR, Laser Sensors, and Data Center applications





## Laser Chip Process



## **Laser Chip Product**

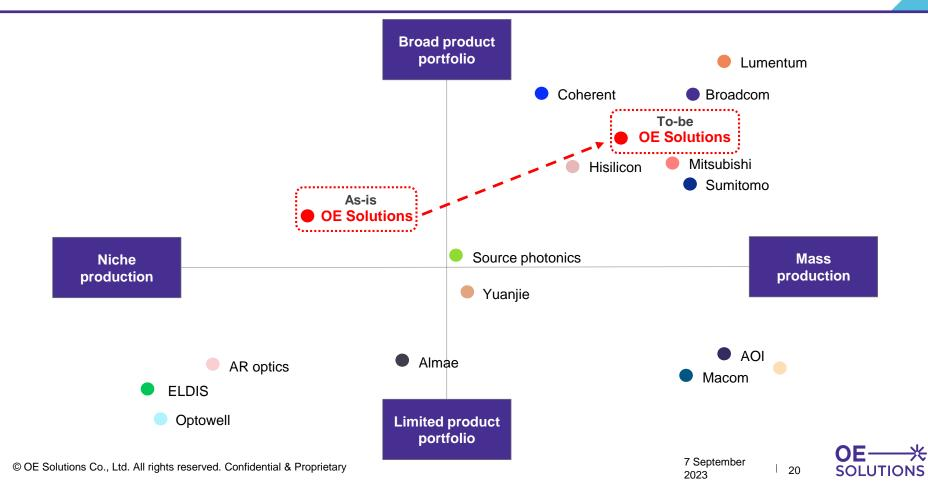




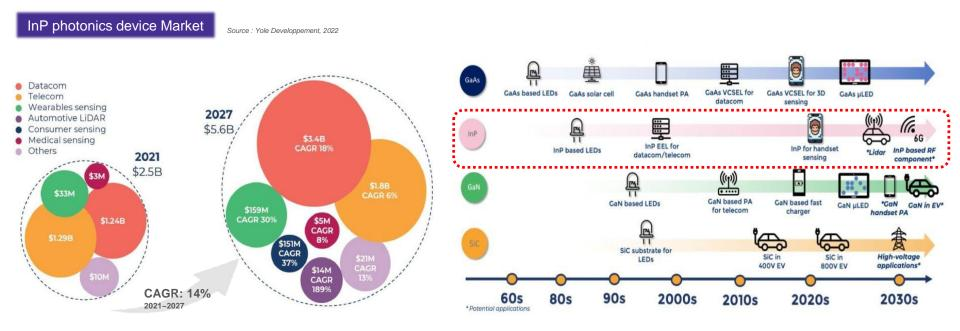
7 September 2023 | 19



# **OE** Solutions Laser Chip Position



#### The InP photonics device market has the potential for expansion into various business sectors





© OE Solutions Co., Ltd. All rights reserved. Confidential & Proprietary

Q3 Guidance





## Q3 Revenue is expected to 11B KRW



X Consolidated and forecast as of August 2023



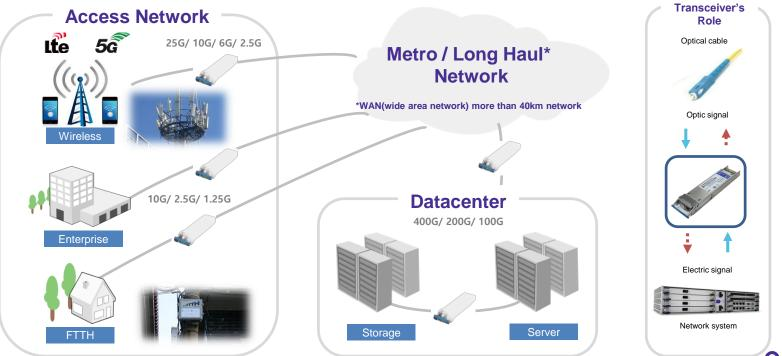
# Appendix

- Product Application
- Customers
- Financials statement



The use of Transceiver in the Network

#### Transceiver required for network connections







© OE Solutions Co., Ltd. All rights reserved. Confidential & Proprietary

7 September 2023 | 26



#### Statement of financial position

(Unit : million KRW)

	2021	2022	2023 1Q	2023 2Q
Current assets	106,938	99,267	106,958	95,637
Non-current assets	94,901	88,652	77,550	76,292
Total assets	201,839	187,920	184,508	171,929
Current liabilities	40,745	38,921	42,344	39,211
Non-current liabilities	1,794	1,344	1,410	1,388
Total liabilities	42,539	40,264	43,754	40,599
Capital	5,312	5,312	5,312	5,312
Paid-in capital in excess of par value	52,002	52,002	52,002	52,002
Retained earnings	99,665	90,861	83,682	74,232
Total equity	159,300	147,656	140,754	131,330

#### Income statement

(Unit : million KRW)

	2021	2022	2023 1Q	2023 2Q
Revenue	98,681	76,954	15,498	9,993
Cost of sales	62,416	52,818	13,430	10,673
Gross profit	36,265	24,136	2,068	-680
Selling general administrative expenses	34,610	32,841	8,738	7,346
Operating income	1,655	-8,705	-6,670	-8,026
Profit before tax	11,967	-6,453	-5,217	-6,051
Net income	14,372	-5,977	-5,224	-9,450

# Thank you.



## **Contact Us**

#### OE Solutions Korea Headquarters

53, Cheomdanyeonsin-ro 30beon-gil, Buk-Gu, Gwangju, 61080, Korea

Tel: +82 (62) 960-5252 Fax: +82 (62) 960-5258 Email: sales@oesolutions.com

#### OE Solutions America U.S. Headquarters

65 Challenger Road STE 240 Ridgefield Park, NJ 07660, USA Tel: +1 (201) 568-1188 Fax: +1 (201) 568-1177 Email: sales@oesolutions.com

Website www.oesolutions.com

#### OE Solutions Seoul (Anyang) Office

Unit B-#1619, Geumgang Penterium IT Tower, 282, Hagui-ro, Dongan-gu, Anyang-si, Gyeonggi-do, 14056, Korea Tel: +82 (31) 450-2800 Fax: +82 (31) 450-2815 Email: sales@oesolutions.com

#### OE Solutions Japan Japan Headquarters

3F Nagai Building, 1-24-2, Shinjuku, Shinjuku-ku, Tokyo, 160-0022, Japan Tel: +81 (3) 6274-8543

Fax: +81 (3) 6274-8549 Email: sales@oesolutions.com

